

High Schools

2017 Parent Climate Survey Spring 2017



Report created by Panorama Education



Summary

Topic Description	Results	Benchmark
Communication with school		
	83%	
Demographics		
Overall quality		
	69%	
Physical safety		
	88%	
Quality education		
	81%	
Relationships/ respect		
	79%	
School leadership		
	80%	



Supportive place

76%

Transportation

83%

1,787 family member responses



Communication with school

Your average

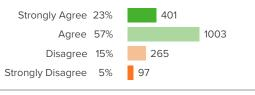
83%

1,787 responses

District average: 88% Washoe County School District

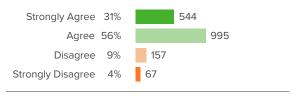
How did family members respond?

Q.1: I am kept informed about my child's ongoing learning and progress.



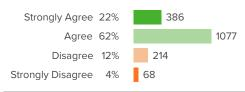
Favorable: 80%

Q.2: I am kept informed about my child's grades.



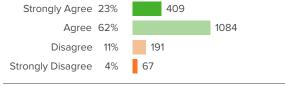
Favorable: **87%**

Q.3: My child's teacher(s) are available to discuss my child's learning needs with me.



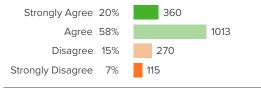
Favorable: 84%

Q.4: I am kept informed about my child's behavior.



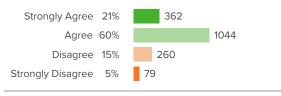
Favorable: **85%**

Q.5: I am provided sufficient notice about activities like tutoring, after school programs, student performances, parent workshops, and other events.



Favorable: 78%

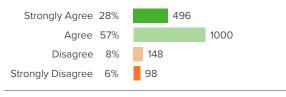
Q.6: I am satisfied with the opportunities for me to be involved in my child's school.



Favorable: 81%

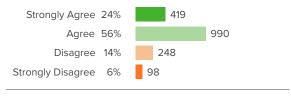


Q.7: Teachers at my child's school update grades and assignments on the Infinite Campus Parent Portal at least twice a month.



Favorable: 86%

Q.8: Overall, I am satisfied with the communication between this school and me.



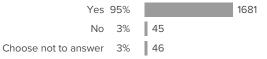
Favorable: 80%



Demographics



Q.1: Do you have internet access at home?



Q.3: Is your child receiving Special Education services, including gifted and talented?



Q.2: Does your child have internet access at home?

Yes	94%		1666
No	3%	54	
Choose not to answer	3%	52	

Q.4: Is your child receiving English Language Learner (ELL) services?

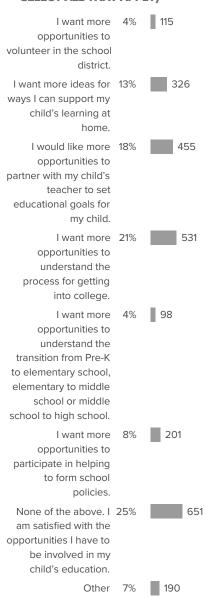
Yes	5%	86	
No	91%		1611
Choose not to answer	4%	70	



Q.5: Are you a district employee?

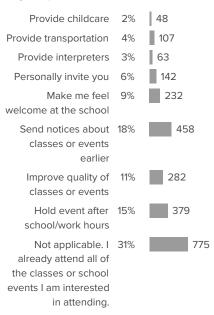


Q.6: How could your child's school do a better job of partnering with you in your child's education? (Please SELECT ALL THAT APPLY)

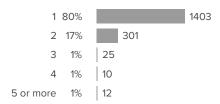




Q.7: What can your child's school do to help make it easier to attend classes or events that might interest you? (Please SELECT ALL THAT APPLY)



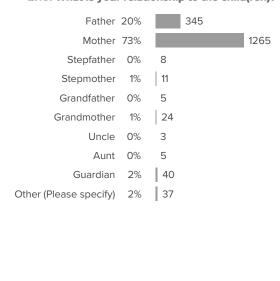
Q.8: How many children do you have attending this school?



Q.9: What grade is your child currently in at this school? (Please select only ONE)

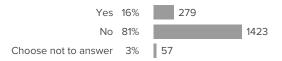
Kindergarten 0% 2 1st Grade 0% 3 2nd Grade 0% 2 3rd Grade 0% 2 4th Grade 0% 1 5th Grade 0% 4 6th Grade 0% 5 7th Grade 0% 6 8th Grade 1% 15 9th Grade 31% 551 10th Grade 27% 469 11th Grade 25% 440 12th Grade 14% 246	Pre-Kindergarten	0%	5		
2nd Grade 0% 2 3rd Grade 0% 2 4th Grade 0% 1 5th Grade 0% 4 6th Grade 0% 5 7th Grade 0% 6 8th Grade 1% 15 9th Grade 31% 551 10th Grade 27% 469 11th Grade 25% 440	Kindergarten	0%	2		
3rd Grade 0% 2 4th Grade 0% 1 5th Grade 0% 4 6th Grade 0% 5 7th Grade 0% 6 8th Grade 1% 15 9th Grade 31% 551 10th Grade 27% 469 11th Grade 25% 440	1st Grade	0%	3		
4th Grade 0% 1 5th Grade 0% 4 6th Grade 0% 5 7th Grade 0% 6 8th Grade 1% 15 9th Grade 31% 551 10th Grade 27% 469 11th Grade 25% 440	2nd Grade	0%	2		
5th Grade 0% 4 6th Grade 0% 5 7th Grade 0% 6 8th Grade 1% 15 9th Grade 31% 551 10th Grade 27% 469 11th Grade 25% 440	3rd Grade	0%	2		
6th Grade 0% 5 7th Grade 0% 6 8th Grade 1% 15 9th Grade 31% 551 10th Grade 27% 469 11th Grade 25% 440	4th Grade	0%	1		
7th Grade 0% 6 8th Grade 1% 15 9th Grade 31% 551 10th Grade 27% 469 11th Grade 25% 440	5th Grade	0%	4		
8th Grade 1% 15 9th Grade 31% 551 10th Grade 27% 469 11th Grade 25% 440	6th Grade	0%	5		
9th Grade 31% 551 10th Grade 27% 469 11th Grade 25% 440	7th Grade	0%	6		
10th Grade 27% 469 11th Grade 25% 440	8th Grade	1%	15		
11th Grade 25% 440	9th Grade	31%			551
	10th Grade	27%			469
12th Grade 14% 246	11th Grade	25%			440
	12th Grade	14%		24	6

Q.10: What is your relationship to the child(ren)?

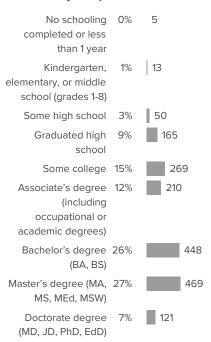




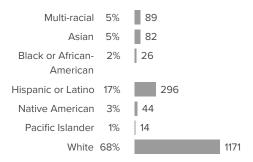
Q.11: Does your child receive free or reduced price lunch?



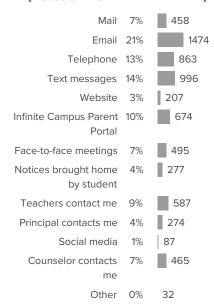
Q.12: What is the highest level of education any member of your household has obtained? (Please select only ONE)



Q.13: What is your race or ethnicity? (Please select only ONE.)

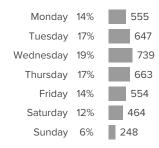


Q.14: What are the best ways for the school to communicate with you about your child's education? (Please SELECT ALL THAT APPLY)

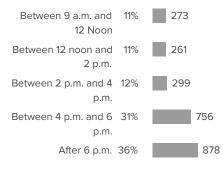




Q.15: What is the best day of the week for you to attend school workshops or events? (Please SELECT ALL THAT APPLY)



Q.16: What is the best time of day for you to attend school workshops or events? (Please SELECT ALL THAT APPLY)





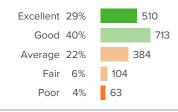
Overall quality

Your average
69%
1,787 responses

District average: 77% Washoe County School District

How did family members respond?

Q.1: How would you rate the quality of education your child's school has provided this year?



Favorable: 69%



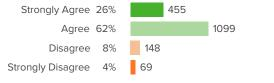
Physical safety

Your average 88%
1,787 responses

District average: **91%** Washoe County School District

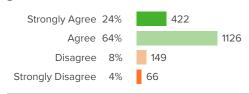
How did family members respond?

Q.1: My child feels safe inside the school building.



Favorable: 88%

Q.2: My child feels safe outside, on the school grounds.



Favorable: 88%



Quality education

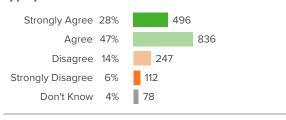
Your average
81%

1,787 responses

District average: **85%** Washoe County School District

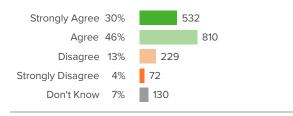
How did family members respond?

Q.1: My child is receiving the kind of instruction that is appropriate for his or her abilities.



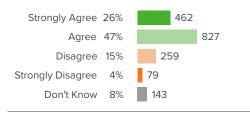
Favorable: 79%

Q.2: My child's teacher(s) set high expectations for my child's individual learning.



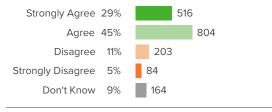
Favorable: 82%

Q.3: My child's teacher(s) provide my child with all of the accommodations needed to do well in his or her classes.



Favorable: 79%

Q.4: If my child needs extra help, the teacher(s) are available.



Favorable: 82%



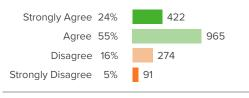
Relationships/ respect

79%
1,787 responses

District average: **87%** Washoe County School District

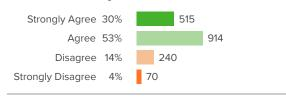
How did family members respond?

Q.1: Staff at my child's school really care about my child.



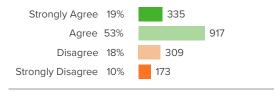
Favorable: 79%

Q.2: My child has at least one staff member at the school in whom they can confide.



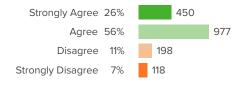
Favorable: 82%

Q.3: The rules and expectations for behavior are the same for every student at my child's school.



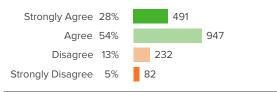
Favorable: 72%

Q.4: My child is treated fairly by all teachers and staff, no matter his or her race, cultural, or family background.



Favorable: 82%

Q.5: I have at least one staff member I can contact when I want to discuss my child's education.



Favorable: 82%



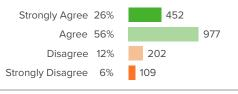
School leadership



District average: **87%** Washoe County School District

How did family members respond?

Q.1: The principal makes decisions that are in the best interest of all the children at this school.

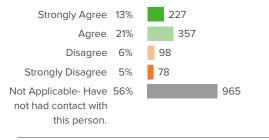


Favorable: 82%

Q.2: Have you had an issue or concern to discuss with the principal or assistant principal this year?

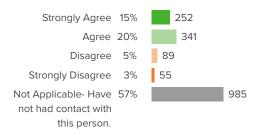


Q.3: When I have had an issue or concern to discuss with the principal or assistant principal...He or she was available to talk to me.



Favorable: 77%

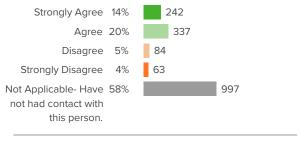
Q.4: When I have had an issue or concern to discuss with the principal or assistant principal...He or she was courteous and listened to my concerns.



Favorable: 80%



Q.5: When I have had an issue or concern to discuss with the principal or assistant principal...He or she responded to my concerns in a professional manner, whether or not he or she agreed with me.



Favorable: 80%



Supportive place

Your average

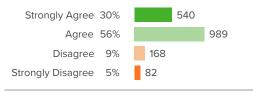
76%

1,787 responses

District average: **84%** Washoe County School District

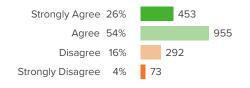
How did family members respond?

Q.1: School employees make me feel welcome at my child's school.



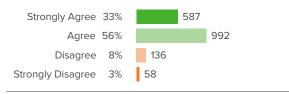
Favorable: 86%

Q.2: If I need help or have a question, I know whom to talk to at this school.



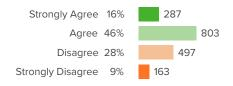
Favorable: 79%

Q.3: School employees are polite to me at this school.



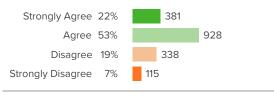
Favorable: 89%

Q.4: The teacher and I work together to create goals for my child.



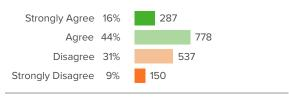
Favorable: **62%**

Q.5: I have an opportunity to participate in important educational decisions about my child.



Favorable: 74%

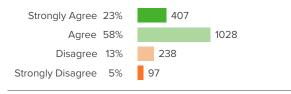
Q.6: My child's school seeks parent input about how to make the school better.



Favorable: **61%**



Q.7: School employees provide quality customer service at this school.



Favorable: 81%



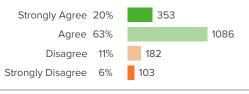
Transportation



District average: **83%** Washoe County School District

How did family members respond?

Q.1: I am satisfied with the drop-off/pick-up procedures at my child's school.



Favorable: 83%